Typography in Motion: The Art of Animating Text

In the realm of visual communication, typography plays a pivotal role, shaping the way we perceive and interact with written words. However, when text is brought to life through animation, it transcends its static form and becomes an expressive and captivating element. This is the realm of typography in motion, where designers harness the power of animation to amplify the impact and memorability of text.

Principles of Text Animation


1. Timing and Rhythm

The timing and rhythm of text animation are crucial for creating a cohesive and visually appealing experience. Designers carefully consider the duration, pacing, and intervals of each animation to ensure a smooth and engaging flow. Proper timing can emphasize key words or phrases, enhance readability, and convey the intended mood or tone.

2. Motion Paths

The path along which text moves is another important aspect of typography in motion. Common motion paths include linear, curved, and circular trajectories. By exploring different paths, designers can create a sense of movement, depth, and visual interest. The choice of motion path can also influence the perceived emotion or message conveyed by the text.

Typography and Motion Graphics: The 'Reading-Image' (Routledge Studies in Media Theory and Practice Book



7) by Michael Betancourt

★ ★ ★ ★ ◆ 4.1 out of 5

Language : English

File size : 5959 KB

Text-to-Speech : Enabled
Screen Reader : Supported
Enhanced typesetting : Enabled
Word Wise : Enabled

Print length : 155 pages



3. Transformations

Transformations involve altering the appearance of text through scaling, rotation, shearing, or other effects. These transformations can add a dynamic and expressive element to text animation, grabbing attention and enhancing its visual appeal. They can be used to create a variety of effects, such as zooming, fading, or flipping text.

4. Effects

Typography in motion often incorporates effects to enhance its visual impact. These effects include glows, shadows, distortions, and color changes. By applying effects, designers can create a range of moods and atmospheres, from playful and whimsical to dramatic and intense. Effects can also be used to highlight specific elements or draw attention to key messages.

Types of Text Animation Effects

1. Kinetic Typography

Kinetic typography is a form of text animation where the movement of the text itself conveys the message or emotion. Rather than using additional graphical elements, kinetic typography relies on the interplay of type and motion to create impact.

2. Animated Titles

Animated titles are often used in film, television, and advertising to create captivating opening sequences. They combine text animation with other visual elements, such as logos, imagery, and special effects, to convey the overall tone and theme of the production.

3. Explainer Videos

Explainer videos use typography in motion to simplify complex concepts or information. By combining animated text with illustrations, animations, and music, designers can create engaging and educational content that effectively communicates a message.

4. Interactive Text

Interactive text allows viewers to interact with the text on a digital platform. This can take the form of hover effects, parallax scrolling, or dynamic text that responds to user input. Interactive text enhances the user experience and encourages engagement.

Best Practices for Typography in Motion

1. Readability First

While creativity is important, the primary function of text is to convey a message. Designers must ensure that the animated text remains readable

and comprehensible, even when in motion. Proper font selection, color choices, and contrast ratios are essential for maintaining legibility.

2. Optimize for Motion

Animations should be optimized for fluid and seamless playback. This involves considering the file size, frame rate, and hardware capabilities of the platform where the animation will be displayed. Smooth and lag-free animations enhance the user experience and prevent distractions.

3. Test and Refine


Testing typography in motion on different devices and browsers is crucial for ensuring compatibility and optimal viewing. Designers should gather feedback from users and make adjustments as needed to enhance the effectiveness and accessibility of the animation.

4. Contextual Relevance

The style and tone of the text animation should be appropriate for the context in which it will be used. Consider the target audience, the intended message, and the overall design aesthetics to create animations that seamlessly integrate with their surroundings.

Typography in motion is a powerful tool for designers and communicators, allowing them to elevate text beyond its static form and create captivating and memorable experiences. By understanding the principles, effects, and best practices of text animation, designers can effectively amplify the impact of their messages and engage audiences on a whole new level.


Typography and Motion Graphics: The 'Reading-Image' (Routledge Studies in Media Theory and Practice Book



7) by Michael Betancourt

Language : English
File size : 5959 KB
Text-to-Speech : Enabled
Screen Reader : Supported
Enhanced typesetting : Enabled
Word Wise : Enabled
Print length : 155 pages





Made to Order Robots and the Coming Revolution

Robots are becoming increasingly common in our lives. We see them in factories, warehouses, and even in our homes. As technology continues to develop, robots are becoming...



Making Broadway Dance: Kao Kalia Yang's Journey to Broadway

Kao Kalia Yang's journey to Broadway is an inspiring story of perseverance, passion, and overcoming adversity. From...